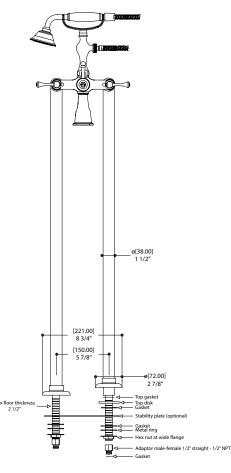
## AQUABRASS

### SPECS AT LARGE

Overall spout projection: 10 1/4" CC spout projection: 8 3/8" Total faucet height: 43 3/8" Flow rate: (tub filler) 10 gpm Flow rate: (handshower) 2.5 gpm



# regency 7386

wallmount cradle tub filler with handshower and floor risers

### FEATURES

Solid brass construction Cascading water flow Lever diverter valve Handshower with 5' brass hose 3/4" NPT connection

#### Floor risers

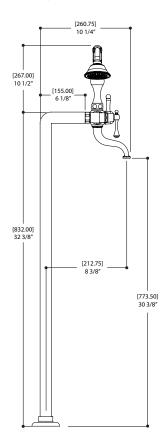
Solid brass construction 1 pair 3/4m x 1/2m

#### FINISHES

Standard polished chrome (pc) brushed nickel (bn) Custom 15 custom finishes available (ask your local Aquabrass authorized dealer for details)

#### WARRANTY

Residential: Limited lifetime warranty to original purchaser Commercial: Two years warranty (Complete warranty available at www.aquabrass.com/warranty)



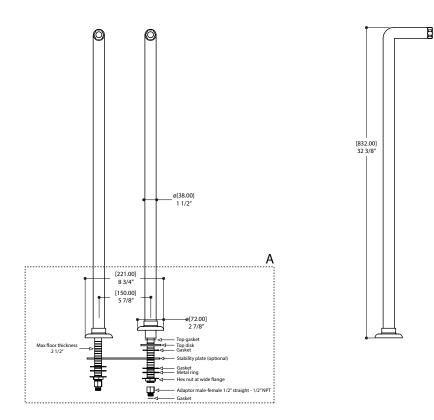
Aquabrass cannot be held responsible for any technical or typographical errors or omissions contained within this document and reserves the right to make changes without prior notice.

Last revision: 31/01/2017

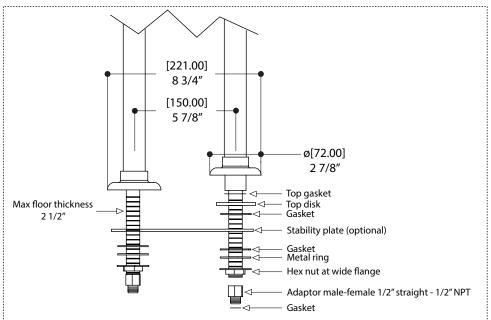
### AQUABRASS

# regency 7386

wallmount cradle tub filler with handshower and floor risers



DETAIL A



Aquabrass cannot be held responsible for any technical or typographical errors or omissions contained within this document and reserves the right to make changes without prior notice.

Last revision: 31/01/2017